


### HALF COUPLER

#### HALF COUPLER

Lightweight & low profile KUPO professional couplers are constructed from high tensile aluminum extrusion and have been developed for installations where load capacities of up to 500kg are required. The KUPO professional couplers combine strength and durability with a high degree of safety. The couplers are designed to fit tubes with diameter between 48mm-51mm. Some have been tested and certified with TUV approval for a safe working load of 500kg. The standard finish is polished. Custom color or logo is upon request.





### HALF COUPLER



KCP-830 Sliver **KCP-830B** Black

#### Slim Type Half Coupler

SWL	300 kg
B1	39 mm
B2	73.5 mm
B3	10.5 mm
B4	50 mm
B5	Ø 48-51 mm
W	30 mm
Weight	0.3 kg
S1	M10 x 40 mm



Sliver

**KCP-831 KCP-831B** Black

#### Half Coupler

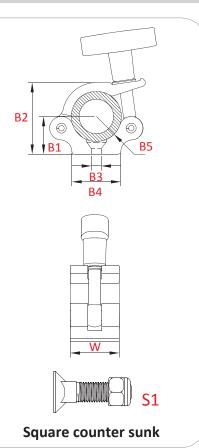
SWL	500 kg
B1	39 mm
B2	73.5 mm
B3	10.5 mm
B4	50 mm
B5	<b>Ø</b> 48-51 mm
W	50 mm
Weight	0.52 kg
S2	M10 x 35 mm

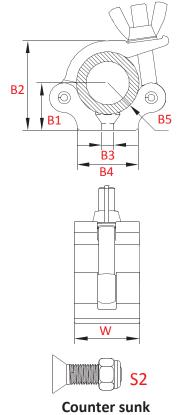


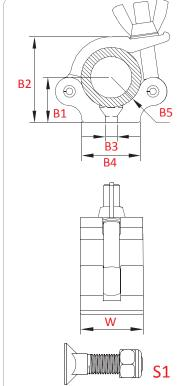
KCP-831-T Sliver KCP-831B-T Black

### T Handle Half Coupler

SWL	500 kg
B1	39 mm
B2	73.5 mm
B3	10.5 mm
B4	50 mm
B5	Ø 48-51 mm
W	50 mm
Weight	0.58 kg
S1	M10 x 40 mm







Square counter sunk



### HALF COUPLER



KCP-833	Sliver
KCP-833B	Black
Eye Ring Co	upler
SWL	340 kg
B1	Ø 48-51 mm

Ø 30 mm

Ø 67 mm

50 mm

0.65 kg

M12 Eye Ring

B2

B3

W

Weight

' (⊚ B3

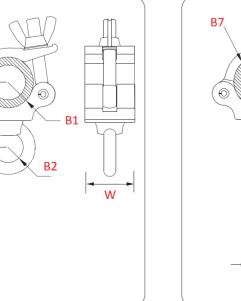


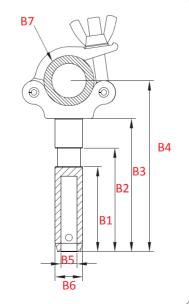
Stud Coupler

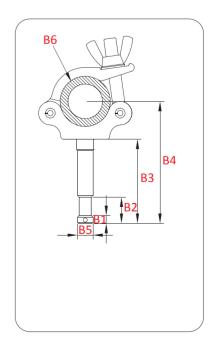
SWL	200 kg
B1	87 mm
B2	106 mm
B3	136 mm
B4	175 mm
B5	Ø 16 mm
B6	<b>Ø</b> 28 mm
B7	<b>Ø</b> 48-51 mm
Weight	0.75 kg



KCP-836	Sliver	
Mighty Coupler		
SWL	100 kg	
B1	8 mm	
B2	27 mm	
B3	86 mm	
B4	125 mm	
B5	<b>Ø</b> 16 mm	
B6	Ø 48-51 mm	
Weight	0.6 kg	









### MIGHTY COUPLER



KCP-850SliverKCP-850BBlack



KCP-851 Sliver KCP-851B Black



KCP-857

Sliver

#### Slim Type Swivel Coupler

SWL	300 kg
B1	44 mm
B2	83 mm
B3	Ø 10 mm
B4	52 mm
B5	<b>Ø</b> 51-60 mm
W	30 mm
Weight	0.32 kg
S1	M10 x 40 mm

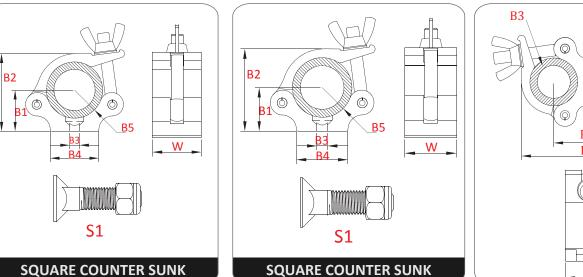
### **Mighty Coupler**

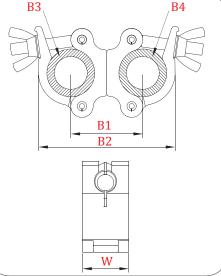
SWL	500 kg
B1	78 mm
B2	147 mm
B3	<b>Ø</b> 10 mm
B4	52 mm
B5	Ø 51-60 mm
W	50 mm
Weight	1.2 kg
S1	M10 x 40 mm

### **Mighty Half Swivel Coupler**

SWL	500 kg
B1	83 mm
B2	156 mm
B3	<b>Ø</b> 51-60 mm
B4	<b>Ø</b> 48-51 mm
W	50 mm
Weight	1.25 kg

[For 60mm to 2" truss system ]







### SWIVEL COUPLER



KCP-820 SI

Sliver



KCP-832

Sliver

KCP-873

Sliver

				_
Slim	Type	Swivel	Cour	bler

SWL	300 kg
B1	78 mm
B2	147 mm
B3	Ø 48-51 mm
W	30 mm
Weight	0.7 kg

Swivel Coupler SWL 500 kg

	•
B1	78 mm
B2	147 mm
B3	Ø 48-51 mm
W	50 mm
Weight	1.2 kg

**45-Degree Coupler** 

SWL	500 kg
B1	78 mm
B2	147 mm
B3	Ø 48-51 mm
W	50 mm

• Can fix in every 45 degree without drift pin

• To release or tighten, use hex tool to adjust the position


Allow a full 360 degree of movement

• Drift pin supplied for fixing in 90 degree configuration

## HANDCUFF CLAMP

#### HANDCUFF COUPLER

Handcuff Clamp is constructed from high tensile 6061 aluminum extrusion. It is one of the most popular rigging hardware in the industry. Thanks to triggering mechanical design, this clamp is made to help the person rig heavy luminaries with less effort and saving much working time. TUV certified for both standard and slim profiles. Work safely.



M10 or M12 hex. head bolt

S



### HANDCUFF CLAMP



KCP-828 KCP-828B

28 Sliver 28B Black

### Slim Handcuff Clamp

SWL	100 kg	
B1	85 mm	
B2	120 mm	
B3	105 mm	
B4	6 mm	
B5	Ø 13 mm	
B6	19 mm	
B7	Ø 48-51 mm	
W	25 mm	
Weight	0.45 kg	
BOLT	M10 X 38 mm	



KCP-838 KCP-838B

38B Black

### Handcuff clamp

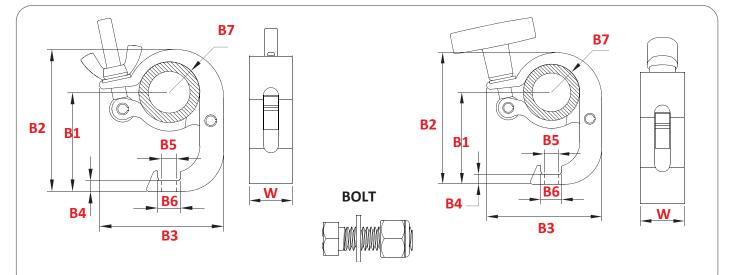
SWL	200 kg
B1	85 mm
B2	120 mm
B3	105 mm
B4	6 mm
B5	Ø 13 mm
B6	19 mm
B7	<b>Ø</b> 48-51 mm
W	40 mm
Weight	0.65 kg
BOLT	M12 X 38 mm



KCP-838-T Sliver KCP-838B-T Black

### **T-Handle Type**

SWL	200 kg
B1	85 mm
B2	120 mm
B3	105 mm
B4	6 mm
B5	Ø 13 mm
B6	19 mm
B7	Ø 48-51 mm
W	40 mm
Weight	0.85 kg
BOLT	M12 X 38 mm





### HANDCUFF CLAMP



KCP-839 Sliver

#### Handcuff with Stud

SWL	200 kg
B1	31 mm
B2	52 mm
B3	76 mm
B4	162 mm
B5	Ø 16 mm
B6	<b>Ø</b> 28 mm
-	



**KCP-840P** Sliver

Handcuff with Quick Receiver		
SWL	200 kg	
B1	225 mm	
B2	140 mm	
B3	29 mm	
Weight	1.05 kg	

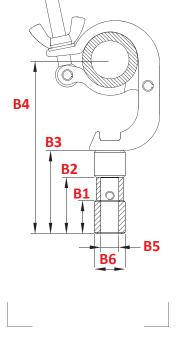


KS-089

Universal TV
Quick Receiver

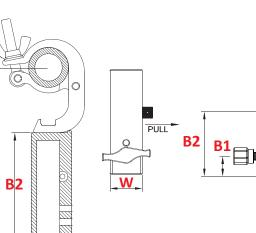
B1	26 mm
B2	83 mm
B3	118 mm
B4	140 mm
B5	Ø 29 mm
B6	13 mm
W	43 mm

- TV quick receiver accepts captive 28mm DIN or Euro spigot
- Easily assemble with clamps through long hex or wrench socket driver
- Allowing feature 360° rotation



**B1** 

**B**3





**KS-034 (optional)** Solid steel 28mm TV spigot tapped for M10 screw with washer.

**B4** 

**B3** 

**B5** 



### ARCH COUPLER

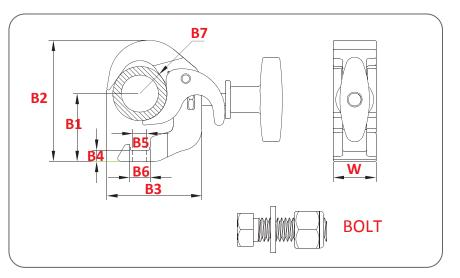
Arch coupler is constructed from aluminum gravity die casting, featuring a jaw opening for wider range of tube system from 38mm to 51mm. The handle of arch coupler is situated in the easily accessible horizontal position, leaving user to fasten the coupler without across the truss brace. Ergonomic big handle protects user's palm from the obstructive bolt. Double countersunk design for alternative usage of M10 or M12 hex bolt. It is TUV certified and rated SWL 150 kg.

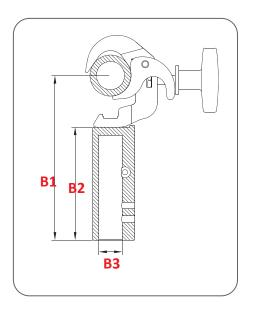
Arch Coupler		
SWL	150 kg	
B1	63 mm	
B2	113 mm	
B3	80 mm	
B4	10 mm	
B5	Ø 13 mm	
B6	19 mm	
B7	Ø 38 - 51 mm	
W	40 mm	
Weight	0.68 kg	
BOLT	M12 x 38	





KCP-810B





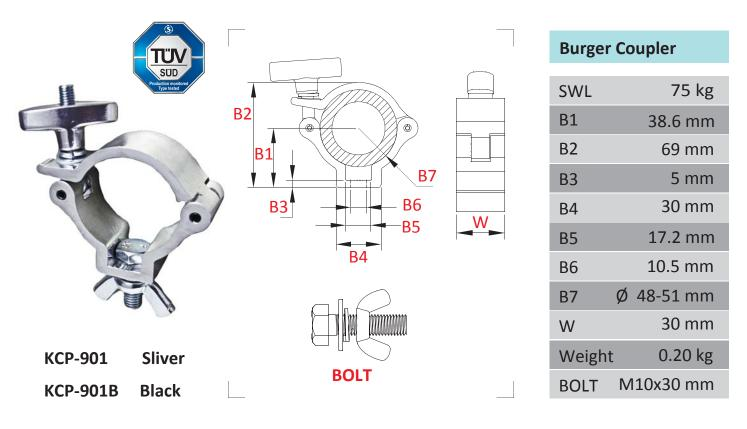
Arch Quick TV Receiver		
SWL	150 kg	
B1	203 mm	
B2	140 mm	
B3	29 mm	
Weight	1.38 kg	



KCP-841

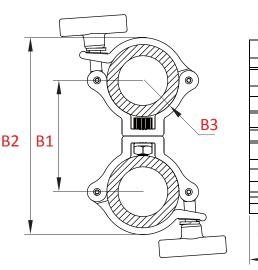
# BURGER COUPLER

Burger coupler is made from high tenseile aluminium extrusion. The slim profile makes it an ideal alternative option for rigging light weight fixture. T-shape handle provides comfortable utility to user. TUV certified and rated SWL 75KG.



Swivel type





#### **Burger Swivel Coupler**

SWL	75 kg
B1	80 mm
B2	140 mm
B3	Ø 48-51 mm
W	30 mm
Weight	0.4 kg

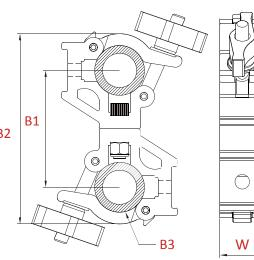
### NUGGET COUPLER

Nugget coupler is designed for 1.25"~1.5" (32mm to 38mm) tube system. Aluminum-extruded construction makes it a tiny but sturdy rigging hardware. Sitting area is double level's countersunk for M10 or 3/8 hex bolt. Unique windows for safety wire access through. Hook strut of top opening section limits the open pace that offers assistance to rig, and two fitting bases let it become a multi-function coupler. TUV certified for single coupler and rated SWL 120KG.

	Nugget	t Coupler
	SWL	120 kg
	B1	45 mm
B7	B2	73 mm
	B3	10 mm
	B4	31 mm
	B5	17 mm
B5 B4	B6	14 mm
	B7	<b>Ø</b> 10 mm
KCP-860 Sliver	B8	Ø 32-38 mm
KCP-860B Black	W	31.5 mm
	BOLT	M10x30 mm

Swivel type





#### **Nugget Swivel Coupler**

SWL	120 kg
B1	90 mm
B2	146 mm
B3	Ø 32-38 mm
W	31.5 mm

### KCP-862 Sliver KCP-862B Black

82 ENTERTAINMENT HARDWARE

### TRUSS COUPLER

Truss coupler is equipped with two half couplers for gripping regular ladder truss, triangular and square truss system. Center-to center distance can be adjusted to fit the truss physically. Dia. 28mm spigot provides a firm fixing beneath the truss structure while M16 eye ring renders a secure suspension point for lifting. With truss couplers, setting a mobile stage or lifting a truss system becomes easily and fast.



**KCP-835V** 

200 kg

75 mm

Ø 28 mm

Ø 48-51 mm

195 - 395 mm

Ladder Truss Coupler

**SWL** 

B1

B2

**B3** 

Centers



#### KCP-835L

#### Lifting Truss Coupler

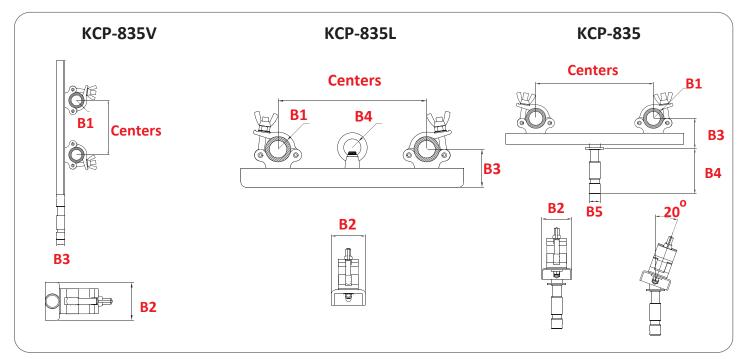
SWL	500 kg
B1	Ø 48-51 mm
B2	86 mm
B3	76 mm
B4	Ø 35 mm
Centers	197 - 402 mm
Eye Ring	M16



KCP-835

#### **Truss Coupler**

SWL	200 kg
B1	Ø 48-51 mm
B2	76 mm
B3	76 mm
B4	114 mm
B5	Ø 28 mm
Centers	197 - 402 mm





### SPECIAL COUPLER

Moving light bracket is feasible with Martin moving lights. It is equipped with two 1/4 turn fasteners. The central hole fits M12 or 1/2" bolt.

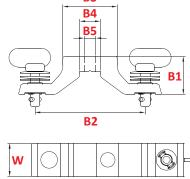


KCP-872SliverMoving Light BracketSWLSWL75 kgB136.5 mmB2105.5 mmB352 mmB4

 B4
 19.5 mm

 B5
 13 mm

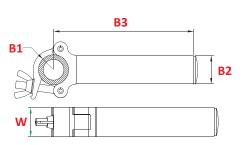
 W
 30 mm



Arm coupler is firmly welded with 48mm aluminum alloy tube, creating a flexible rigging point to fixtures.



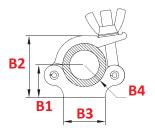
KCP-801 Tube length: 250 mm KCP-802 Tube length: 500 mm **Arm Coupler** KCP-801 **SWL** 80 kg 40 kg **SWL KCP-802 B1** Ø 48-51 mm **B2** Ø 48 mm **KCP-801 B3** 289 mm **B3 KCP-802** 539 mm W 50 mm

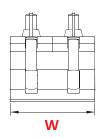


Tube/Barrel joiner is made for providing quick connection for two tubes together end to end.



KCP-847	Sliver	
Barrel Joiner		
C) 4 //	200 1	
SWL	300 kg	
B1	39 mm	
B2	73 mm	
B3	50 mm	
B4	Ø 48-51 mm	
W	100 mm	





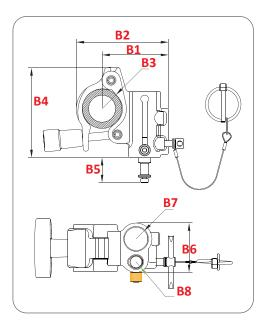
### TV COUPLER

TV coupler is made to hook up the lighting equipment coming with a 16mm receiver or 28 mm spigot. It is equipped with a "safety linchpin", a security device allowing user to preset it in the pin hole of 28 mm spigot before completely tightening and keeps cooupler from unexpected drop-off.



#### Features:

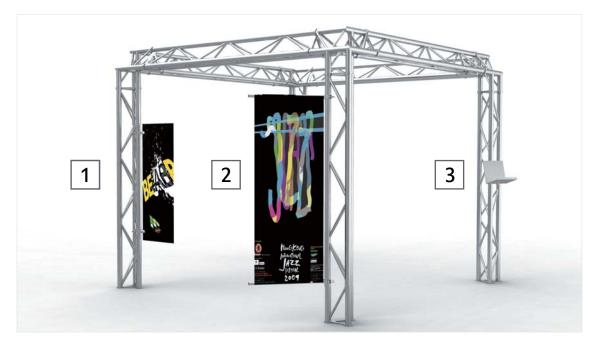
- 1. Constructed by rugged aluminum die-casting with TUV Approval.
- 2. With a 28 mm junior socket for luminaire or telescopic hanger.
- 3. The 3/8" threaded 16 mm baby stud is also available and alternated with 16 mm baby socket by spring latch bolt for lightweight luminaire and accessories.
- 4. Hook strut of top opening section limits the open pace that offers assistance to rig.
- 5. The safety wire is bult with the clamp to ensure this essential safety aid is always on hand.
- 6. Linchpin is attached with the safety wire to keep it safety for pan adjustment of luminaire while the knob of clamp is loosen.



TV Coupler		
SWL	300 kg	
B1	86 mm	
B2	119 mm	
B3	Ø 48-51 mm	
B4	115 mm	
B5	32 mm	
B6	64 mm	
B7	<b>Ø</b> 28 mm	
B8	Ø 16 mm	
Weight	0.90 kg	

### DISPLAY COUPLER

### **DISPLAY COUPLER**



**DISPLAY COUPLER** are built to provide convenient settlement of marketing material for trade fairs, where 2" tube truss is commonly accommodated but lack of ideal accessories to use with. Display Couplers are just made to satisfy such demand.

Fabricated of burger coupler for 2" tube system, It is featuring light weight and sturdy profile, covering up wide ranges of trade show's demand, quick settlement and less tool required. It also helps your booth up with refreshing looks in chic and stylish design.



### Panel Clamp / KCP-901-PC

For gripping material up to 0.8mm thickness, rendering a handy and easily fixing method for holding materials.







Catalogue holder / KCP-901-CH



Combined with L-shape rack, turning this to be a robust and portable catalogue shelf on the go. 25cm (W) x 20cm (D) x 25cm (H).



#### Poster Hanger / KCP-901-PH

With tool-free combination of dia. 25mm banner rod (length 61cm) and hex screw, poster can be conveniently demonstrate. Rig the poster anywhere 2" tube is available.



#### Order Number



☐ for gripping material up to 0.8mm thickness.



KCP-901-PH / POSTER HANGER with dia.2.5mm banner rod (rod length 61cm).



KCP-901-CH / CATALOGUE HOLDER with book shelf (25cm / W x 20cm / D x25cm / H).

KCP-901-PC / PANEL CLAMP